Strange nonchaotic stars

John F. Lindner, ^{1,2} Vivek Kohar, ¹ Behnam Kia, ¹ Michael Hippke, ³ John G. Learned, ¹ and William L. Ditto¹

¹Department of Physics and Astronomy, University of Hawai'i at Mānoa Honolulu, Hawai'i 96822, USA

²Physics Department, The College of Wooster, Wooster, Ohio 44691, USA

³Institute for Data Analysis, Luiter Straβe 21b, 47506 Neukirchen-Vluyn, Germany

(Dated: February 5, 2015)

The unprecedented light curves of the *Kepler* space telescope document how the brightness of some stars pulsates at primary and secondary frequencies whose ratios are near the golden mean, the most irrational number. A nonlinear dynamical system driven by an irrational ratio of frequencies generically exhibits a strange but nonchaotic attractor. For *Kepler*'s "golden" stars, we present evidence of the first observation of strange nonchaotic dynamics in nature outside the laboratory. This discovery could aid the classification and detailed modeling of variable stars.

PACS numbers: 05.45.Tp, 05.45.Df, 97.10.Sj, 95.75.Wx

As a byproduct of its vastly successful search for exoplanets [1–5], the Kepler spacecraft has revolutionized stellar photometry by its high precision tracking of the brightness of 150 000 stars nearly continuously for four years. Both the quantity and quality of the Kepler data enable new stellar discoveries. The Kepler stars include cosmic distance markers (or standard candles) such as a Cepheid and 41 RR Lyrae variable stars. While some of these stars pulsate with a single frequency, Kepler observations confirm that others pulsate with multiple frequencies. Several of these stars, including the RRc Lyrae star KIC 5520878, pulsate with two principal frequencies, which are nearly in the golden ratio [6]. As the most irrational number, the golden ratio can have significant dynamical consequences. For example, by the KAM theorem, dynamics with two frequencies in the golden ratio maximally resist perturbations [7]. Furthermore, nonlinear systems driven by two incommensurate frequencies, forming an irrational ratio [8], and especially the golden ratio, exhibit distinctive dynamics that exist between order and chaos. Strange (because fractal) nonchaotic attractors characterize this distinctive dynamics [9, 10]. Here we report evidence for strange nonchaotic behavior in the pulsations of stars like KIC 5520878, making this golden star the prototype of a new class. Strange nonchaotic attractors have only been seen in laboratory experiments but never before in nature. The observation of stellar strange nonchaotic dynamics provides a new window into variable stars that can improve their classification and refine the physical modeling of their interiors [11].

Periodically driven damped nonlinear systems can exhibit complex dynamics characterized by strange chaotic attractors, where strange refers to the fractal geometry of the attractor and chaotic refers to the exponential sensitivity of orbits on the attractor. Quasiperiodically driven systems forced by incommensurate frequencies are natural extensions of periodically driven ones and are phenomenologically richer. In addition to periodic or quasiperiodic motion, they can exhibit chaotic

or nonchaotic motion on strange attractors. Although quasiperiodic forcing is not necessary for strange nonchaotic dynamics, the first experiment to demonstrate a strange nonchaotic attractor [12] involved the buck-

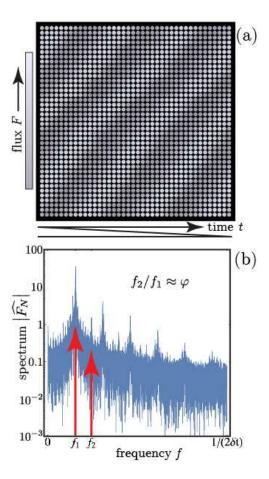


FIG. 1. Spectral content. (a) Raster pattern of disks with brightness proportional to the KIC 5520878 stellar flux at intervals of $\delta t \approx 1766$ s ≈ 0.5 h. (b) Fourier transform magnitude of stellar flux sampled at intervals δt has primary and secondary frequencies (red arrows) at $f_1 \approx 1/(0.266 \text{ d})$ and $f_2 \approx 1/(0.169 \text{ d})$, where $f_2/f_1 \approx 1.58 \approx \varphi$ is the golden ratio.

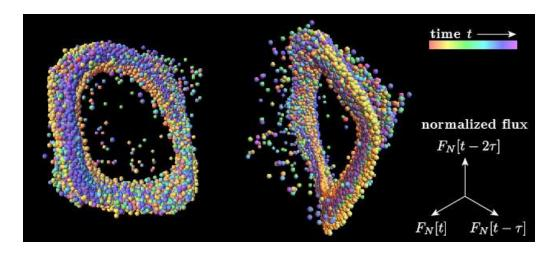


FIG. 2. Attractor reconstruction. Two views of a three-dimensional plot of normalized flux F_N at $t = n\delta t$ successively delayed by $\tau = 2\delta t$. This delay coordinate embedding "unfolds" the time series into a warped torus, suggesting two-frequency nonlinear dynamics. Equal-sized spheres locate data. Rainbow colors code time, from red to violet. Flux triplets straddling data gaps appear far from torus.

ling of a magnetoelastic ribbon driven quasiperiodically by two incommensurate frequencies in the golden ratio $f_1/f_2 = \varphi = (1 + \sqrt{5})/2 \approx 1.62$, which is the irrational number least well approximated by rational numbers, as its continued fraction expansion $\varphi = 1 + 1/\varphi = 1 + 1/(1+1/(1+\cdots))$ is all 1s. Here we apply the time series analysis techniques of the ribbon experiment to analyze the dynamics of several *Kepler* multi-frequency variable stars, including the RRc Lyrae star KIC 5520878, a blue-white star 16 000 light years from Earth in the constellation Lyra whose brightness varies as in Fig. 1(a).

Most classical Cepheids and RR Lyrae are single-mode periodic and radial pulsators. For many years, the only known exception was long-term Blazhko light curve modulation found among some RR Lyrae [13]. Recently, better quality photometry has uncovered various multi-mode pulsations within these variable stars, possibly from non-radial modes. A few dozen such stars have been documented [14] for mysterious behavior involving frequency ratios near 0.62, apparently without connection to the golden ratio $\varphi \approx 1/0.62$ or the possibility of strange non-chaotic behavior. We refer to the former stars as golden stars and to the latter stars as strange nonchaotic stars, and we recognize that these classes may overlap.

We downloaded the Kepler Input Catalogue 5520878 data from the Mikulski Archive for Space Telescopes. The light curve, or flux F (in detector electrons per second) versus time t (in days), was sampled every $\delta t=1766$ seconds or about once each half hour, for most of four years, including over 5000 primary periods. To keep its solar cells in sunlight, the Kepler spacecraft rotated 90° every quarter solar orbit causing the star to illuminate different pixels of its charge-coupled device. Different pixels have different responses and appear to have contributed to shifts and skews in the data segments. In

addition, events such as cosmic ray strikes, monthly science data downlinks, and safe modes caused both small and large gaps in the data. The best detrending practice for planet searches [15] cannot be employed for variable stars, such as KIC 5520878, because each pulsation is intrinsically different. Instead, we manually processed the raw time series F by detrending and rescaling the data segments to zero mean and unit variance to obtain a refined or normalized time series F_N .

A natural strategy to test the flux time series for strange nonchaotic behavior is to estimate both the dimension of the underlying attractor and the largest Lyapunov exponent of the orbits. A fractional dimension would imply fractal geometric scaling and strangeness, while a positive Lyapunov exponent would imply the divergence of nearby orbits and chaos [7]. Although these metrics are difficult to estimate [16], we investigated both.

For the fractal geometry [17], we calculated the information dimension, which typically delivers the most accurate dimension estimates for short noisy time series [18] by quantifying how the information needed to specify a set of points scales with the area that contains them. To estimate it, we partitioned a section of the attractor into many tiny boxes, computed the fraction of points in each box, and calculated the corresponding information or entropy. The logarithmic scaling of information with slope $d \sim 1.8$ in the range 1 < d < 2 is consistent with some fractal structure. (In contrast, for pure quasiperiodic motion, the section is a sinusoidal curve of dimension d=1, and for completely noisy data, the section is a uniform area of dimension d=2.)

For the largest Lyapunov exponent [17], we implemented both the Wolf [19] and Rosenstein [20] algorithms and found the latter more accurate and stable when

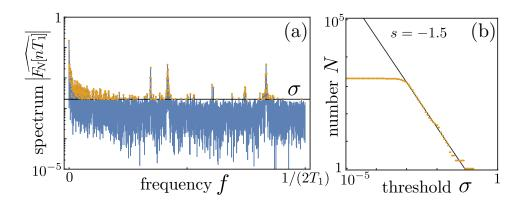


FIG. 3. Spectral scaling. (a) Fourier transform magnitude of stellar flux strobed at the primary period T_1 has a wide distribution of peaks. Peaks above threshold σ (horizontal line) are highlighted (gold). (b) Log-log plot of number of super-threshold peaks N versus the threshold σ has a linear regime (in leg below knee of curve) that indicates power law scaling and fractal structure. Spectral exponent slope -2 < s < -1 indicates strange nonchaotic dynamics. Deviation for low thresholds arises from light curve's finite temporal resolution.

tested on known time series. Beginning with the Fig. 2 attractor reconstruction, we found the nearest neighbors of all points not too close together. We then computed the average separation of all neighboring points as a function of iteration. A linear increase in the logarithm of the average separation versus iteration number would have indicated a positive largest Lyapunov exponent. However, we did not observe such a linearity, which is consistent with a zero largest Lyapunov exponent [20].

Since these two obvious metrics are difficult to estimate, we focused instead on the spectral scaling of the dynamics, which is a more reliable measure that has traditionally been used to identify strange nonchaotic motion [12, 21, 22]. We analyzed the spectral scaling in two independent data pipelines with comparable results. One pipeline used *Mathematica* 10 software while the other used MATLAB, Period04, and custom C++ software.

From a Fourier transform $\hat{F}_N[f]$ of the normalized time series $F_N[t]$, we identified the two most significant frequencies in the light curve, as shown in Fig. 1(b), where red arrows indicate primary and secondary frequencies at $f_1 \approx 1/(0.266 \text{ d})$ and $f_2 \approx 1/(0.169 \text{ d})$, corresponding to primary and secondary periods of $T_1 \approx 6.41 \text{ h}$ and $T_2 \approx 4.05$ h, where $f_1/f_2 = T_2/T_1 \approx 1.58 \approx \varphi$ is nearly the incommensurate golden ratio, in agreement with previous work [14, 23]. (Other spectral peaks correspond to harmonics of f_1 and linear combinations of f_1 and f_2 .) We next plotted three-dimensional delay coordinates $\{F_N[t], F_N[t-\tau], F_N[t-2\tau]\}$ at times $t = n\delta t$ and delay $\tau = 2\delta t$ to reconstruct the time series' underlying attractor [24]. The resulting Fig. 2 torus is consistent with quasiperiodic forcing of the dynamics. Points far from the torus straddle gaps in the data, and the warp of the torus reflects the nonlinearity of the light curve [17].

One way to take a Poincaré section of a state space flow is to intercept it with a plane, but a second way is to sample or strobe it at a fixed frequency. As in the original strange nonchaotic experiment [12], we strobed the data at the primary period T_1 and wrapped it by the secondary period T_2 to produce the section. To qualitatively check the section dynamics [17], we tracked the normalized flux differences $\Delta F_N = F_N[(n_1+n)T_1] - F_N[(n_2+n)T_1]$ of two points n_1 and n_2 as a function of iteration n. For many steps, this difference is small, briefly increases to large, and rapidly returns to small, a characteristic nonchaotic behavior. (In contrast, for strange *chaotic* attractors, the difference would start small, increase to large, and thereafter remain uncorrelated, without the repeated rapid close returns.)

To quantify the section geometry, we examined the magnitude of the discrete Fourier transform of the section (or strobed) data, as in Fig. 3(a), and recorded the number of peaks N above a threshold σ . The power law scaling of this spectral distribution $N=N_0\sigma^s$, over 2 decades of thresholds and 3 decades of number, with an exponent $s\approx -1.5$ in the range -2 < s < -1, as in the Fig. 3(b) log-log plot, is a classic signature of strange nonchaotic dynamics [9, 10]. The power law means that the distribution of peaks is scale free, with a range of large and small peaks, presumably reflecting the fractal nature of the underlying strange attractor [24, 25]. The deviation at low thresholds results from the light curve's finite frequency resolution.

The cumulative case for strange nonchaotic dynamics includes the strobed or section spectrum, the spectral exponent, the distinctive orbit separation behavior, and to a lesser extent the section dimension and Lyapunov exponent. The identification is challenging because of inevitable noise, limited and imperfect (despite unprecedented) data, and the smallness of the secondary frequency amplitude compared to the primary frequency amplitude (as suggested by the Fig. 1(b) spectral peak heights). Quasi-periodic dynamics naturally flows on a two-dimensional torus, with the two frequencies driving

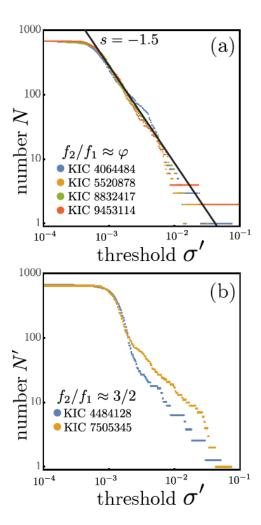


FIG. 4. Other stars. (a) Spectral scalings of the four *Kepler* golden stars all exhibit power law scaling, over 2 decades of thresholds, and nearly collapse onto each other when the axes are proportionally scaled (as denoted by primes). (b) By contrast, spectral scalings of two *Kepler* non-golden stars with primary and secondary frequency ratios near 3/2 do not exhibit power law scaling but are in fact concave or multiscaled.

the toroidal and poloidal motions; quasi-periodic forcing of a nonlinear system naturally inhabits a wrinkled torus with fractal cross section, but in this case the wrinkles may be small (or the strangeness higher dimensional), and standard analysis might miss them.

We tested our time series analysis by analyzing a variety of null hypotheses that generated surrogate data sets of artificial light curves of flux versus time, including both nonparametric and parametric models. Nonparametric models included a classic phase randomization of the original time series, which was the inverse Fourier transform of the phase randomized Fourier transform of the light curve [26]. The strobed section and spectral exponent easily discriminated between the surrogate and original data.

Parametric models included an ideal quasiperiodic

curve having either the KIC 5520878 near-golden frequency ratio or the ideal golden frequency ratio, with or without noise added to the fluxes or the times. The spectral distributions of these artificial data sets were not strange nonchaotic, demonstrating that the KIC 5520878 pulsations are not simply noisy quasiperiodic. To check the effects of the many small and the few large data gaps, we linearly or sinusoidally interpolated to close them. This produced some artifacts in the section plot, but still produced a spectral exponent in the strange nonchaotic regime. Finally, we introduced the exact experimental gaps into the ideal quasiperiodic curve. For limited ranges of additive noise and thresholds, this did produce spectral power law scaling, but the strobed spectra remained qualitatively distinct, and strange nonchaotic dynamics remained the best explanation.

We expanded this analysis to five other multifrequency variable stars in Kepler's field of view. The three additional golden RRc Lyrae stars KIC 4064484, KIC 8832417 and KIC 9453114, whose frequency ratios well approximate the golden mean, all exhibit signatures of strange nonchaotic dynamics, and their spectral scalings nearly collapse onto each other when the axes are proportionally scaled, as in Fig. 4(a). In contrast, two non-golden RRab Lyrae stars KIC 4484128 and KIC 7505345 [27], whose frequency ratios well approximate the simple fraction 3/2, exhibit qualitatively different dynamics, as in Fig. 4(b). The possibility of other golden stars with strange nonchaotic behavior, discovered by ongoing large sky surveys like OGLE [28] or ASAS [29], promises to further classify the RR Lyrae and Cepheid variable stars.

Our model-independent nonlinear analysis of the light curves of such variable stars is complementary to detailed nonlinear hydrodynamic models of the stars themselves [30]. The strange nonchaotic signatures of variable stars like KIC 5520878 may elucidate phenomena like the Eddington valve mechanism [31] thought to underlie their pulsations: variations in the opacity of the star might quasiperiodically modulate the normal hydrostatic balance between pressure outward and gravity inward, thereby generating light curves somewhere between order and chaos that the best models will need to reproduce.

Strange nonchaotic attractors have been observed in laboratory experiments involving magnetoelastic ribbons [12], electrochemical cells [32], electronic circuits [33], and a neon glow discharge [34], but never before in non-experiments in nature. The pulsating star KIC 5520878 may be the first strange nonchaotic dynamical system observed in the wild.

We gratefully acknowledge the entire Kepler team, whose outstanding work has made possible our results, as well as support from the Office of Naval Research under Grant No. N00014-12-1-0026 and STTR grant No. N00014-14-C-0033. J.F.L. thanks The College of Wooster for making possible his sabbatical at the University of Hawai'i at Mānoa.

- [1] W. J. Borucki, et al., "Kepler planet-detection mission: introduction and first results" Science 327, 977 (2010).
- [2] W. J. Chaplin et al., "Ensemble asteroseismology of solar-type stars with the NASA *Kepler* mission", Science 332.6026 213 (2011).
- [3] A. Finkbeiner, "Planets in chaos", Nature 511(7507), 22 (2014).
- [4] D. G. Koch et al., "Kepler mission design, realized photometric performance, and early science", Astrophys. J. 713(2), L79 (2010).
- [5] J. M. Jenkins et al., "Overview of the Kepler science processing pipeline", Astrophys. J. Lett. 713(2), L87 (2010).
- [6] M. Livio, The golden ratio: The story of phi, the world's most astonishing number, Random House LLC, New York (2008).
- [7] R. C. Hilborn, Chaos and nonlinear dynamics: An introduction for scientists and engineers, Oxford University Press (1994).
- [8] D. Cubero, J. Casado-Pascual, F. Renzoni, "Irrationality and quasiperiodicity in driven nonlinear systems", Phys. Rev. Lett. 112, 174102 (2014).
- [9] C. Grebogi, E. Ott, S. Pelikan, J. A. Yorke, "Strange Attractors that are not chaotic", Physica D 13, 261 (1984).
- [10] U. Feudel, S. Kuznetsov, A. Pikovsky, "Strange Non-chaotic Attractors: Dynamics between Order and Chaos in Quasiperiodically Forced Systems", World Scientific Series on Nonlinear Science, Series A, Vol. 56 (World Scientific Singapore, 2006).
- [11] O. Regev, Chaos and Complexity in Astrophysics, Cambridge University Press, New York (2006).
- [12] W. L. Ditto et al., "Experimental observation of a strange nonchaotic attractor", Phys. Rev. Lett. 65, 533 (1990).
- [13] R. Blazhko, "Mitteilungenbervernderliche Sterne", Astronomische Nachrichten 175, 325 (1907).
- [14] P. Moskalik, "Multi-mode oscillations in classical Cepheids and RR Lyrae-type stars", Proc. Int. Astron. Union 9(S301), 249 (2013).
- [15] D. M. Kipping et al., "The Hunt for Exomoons with Kepler (HEK). II. Analysis of Seven Viable Satellite-hosting Planet Candidates", Astrophys. J. 770(2), 101 (2013).
- [16] E. Plachy, J. M. Benkő, Z. Kolláth, L. Molnár, R. Szabó, "Nonlinear dynamical analysis of the Blazhko effect with the *Kepler* space telescope: the case of V783 Cyg", Mon. Not. R. Astron. Soc. 445(3), 2810 (2014).

- [17] See Supplemental Material at [URL will be inserted by publisher] for rotating 3D animations of the attractor and details of our fractal and Lyapunov exponent calculations.
- [18] J. Doyne Farmer, "Chaotic Attractors of an Infinitedimensional Dynamical System", Physica D 4, 366 (1982).
- [19] A. Wolf, J. Swift, H. Swinney, J.Vastano, "Determining Lyapunov exponents from a time series" Physica D 16, 285 (1985).
- [20] M. T. Rosenstein, J. J. Collins, C. J. De Luca. "A practical method for calculating largest Lyapunov exponents from small data sets", Physica D 65, 117 (1993).
- [21] M. Ding, C. Grebogi, E. Ott, "Dimensions of strange nonchaotic attractors", Phys. Lett. A137, 167 (1989).
- [22] F. J. Romeiras, E. Ott, "Strange nonchaotic attractors of the damped pendulum with quasiperiodic forcing", Phys. Rev. A35, 4404 (1987).
- [23] M. Hippke, et al., "Pulsation period variations in the RRc Lyrae star KIC 5520878" Astrophys. J. 798, 42 (2015).
- [24] F. Takens, "Detecting strange attractors in turbulence", In D. A. Rand and L. S. Young, *Dynamical Systems and Turbulence*, Lecture Notes in Mathematics 898. Springer-Verlag. (1981).
- [25] B. R. Hunt, E. Ott, "Fractal properties of robust strange nonchaotic attractors", Phys. Rev. Lett. 87, 254101 (2001).
- [26] J. Theiler, S. Eubank, A. Longtin, B. Galdrikian, J. Doyne Farmer. "Testing for nonlinearity in time series: the method of surrogate data", Physica D 58, 77 (1992).
- [27] J. M. Benkő, E. Plachy, R. Szabó, L. Molnár, Z. Kolláth. "Long-timescale Behavior of the Blazhko Effect from Rectified Kepler Data", The Astrophysical Journal Supplement Series 213(2), 31 (2014).
- [28] I. Soszyński, et al., "A. The Optical Gravitational Lensing Experiment. The OGLE-III Catalog of Variable Stars. III. RR Lyrae Stars in the Large Magellanic Cloud", Acta Astronomica, 59, 1 (2009).
- [29] G. Pojmanski et al., "The All Sky Automated Survey", Acta Astronomica 55(3), 275 (2005).
- [30] E. Plachy, Z. Kolláth, L. Molnár, "Low-dimensional chaos in RR Lyrae models", Mon. Not. R. Astron. Soc. 433(4), 3590-3596 (2013).
- [31] A. S. Eddington, "On the cause of Cepheid pulsation", Mon. Not. R. Astron. Soc. 101, 182 (1941).
- [32] G. Ruiz, P. Parmananda, "Experimental observation of strange nonchaotic attractors in a driven excitable system", Phys. Lett. A367, 478 (2007).
- [33] T. Zhou, F. Moss, A. Bulsara, "Observation of a strange nonchaotic attractor in a multistable potential", Phys. Rev. A45, 5394 (1992).
- [34] W. X. Ding, H. Deutsch, A. Dinklage, C. Wilke, "Observation of a strange nonchaotic attractor in a neon glow discharge", Phys. Rev. E55, 3769 (1997).